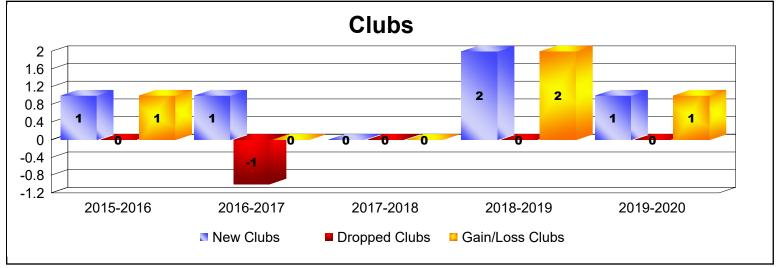
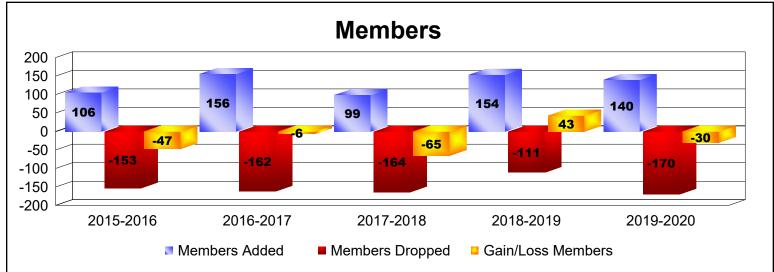
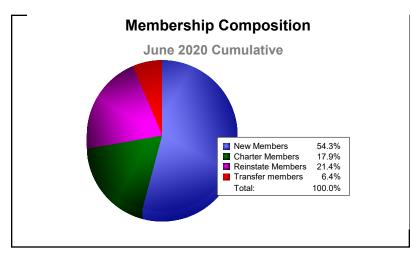
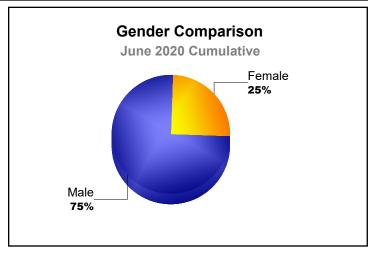
District 108TA3 As of June 2020 Cumulative

Year	New Clubs	Dropped Clubs	Gain/ Loss Clubs	New Members	Charter Members	Reinstate Members	Transfer Members	Total Member Added	Total Members Dropped	Gain/ Loss Members
2015-2016	1	0	1	71	21	4	10	106	-153	-47
2016-2017	1	-1	0	111	28	1	16	156	-162	-6
2017-2018	0	0	0	90	0	5	4	99	-164	-65
2018-2019	2	0	2	81	54	7	12	154	-111	43
2019-2020	1	0	1	76	25	30	9	140	-170	-30
Average	1	0	1	86	26	9	10	131	-152	-21









MBR0065 Page 1 of 1 7/7/2020 3:42:45AM